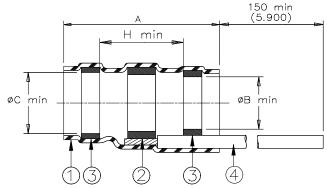
SPECIFICATION CONTROL DRAWING



Product Revision				Cable Dimensions							
Product		Ident.	A±1.75	øB	øС	Н	øE	øF	øG	øD	J±0.5
Name		Code	(A±0.07)	min	min	min	max	min	min	max	(J±0.02)
SO63-1-55-GA-CL	*	SO631R	16.5	1.90	2.65	8.25	2.65	0.90	0.50	1.90	7.5
			(0.650)	(0.075)	(0.105)	(0.325)	(0.105)	(0.035)	(0.020)	(0.075)	(0.295)
SO63-2-55-GA-CL	*	SO632R	16.5	2.65	3.68	8.25	3.68	1.40	0.75	2.65	7.5
			(0.650)	(0.105)	(0.145)	(0.325)	(0.145)	(0.055)	(0.030)	(0.105)	(0.295)
SO63-3-55-GA-CL	*	SO633R	16.5	4.30	5.08	8.25	5.08	2.15	1.25	4.30	7.5
			(0.650)	(0.170)	(0.200)	(0.325)	(0.200)	(0.085)	(0.050)	(0.170)	(0.295)
SO63-4-55-GA-CL	*	SO634R	19.1	5.95	6.45	8.25	6.45	3.30	1.80	5.95	7.5
			(0.750)	(0.235)	(0.255)	(0.325)	(0.255)	(0.130)	(0.070)	(0.235)	(0.295)
SO63-5-55-GA-CL	*	SO635R	19.1	7.00	7.6	8.25	7.6	4.30	2.50	7.00	7.5
			(0.750)	(0.275)	(0.300)	(0.325)	(0.300)	(0.170)	(0.100)	(0.275)	(0.295)

^{*} Consult Raychem for individual product revision. Contains more than 1 part name.

MATERIALS

- 1. INSULATION SLEEVE: Heat-shrinkable, transparent blue, radiation cross-linked modified polyvinylidene fluoride.
- 2. SOLDER PREFORM WITH FLUX AND THERMAL INDICATOR:

SOLDER: TYPE Sn63 per ANSI-J-STD-006.

FLUX: TYPE ROL1 per ANSI-J-STD-004.

THERMAL INDICATOR: Fusible ring, melt point: 221°C.

- 3. MELTABLE RING: Environment resistant thermoplastic. Color:blue.
- 4. GROUND LEAD: MIL-W-22759/32-GA-CL. See part number guide for gauge and color information.

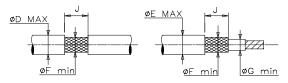
APPLICATION

1. These parts will provide a shield termination assembly which will meet the requirements of MIL-S-83519/2 when installed in accordance with Raychem RCPS-100-70 on cables rated for at least 125°C, meeting the dimensional criteria listed, having tin or silver plated shields. See M83519 or consult Raychem for compatible insulation material.

Part Number Guide:

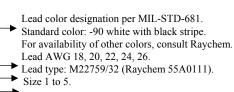
2. Temperature rating: -55°C to +150°C.

For best results, prepare the cable as shown:



Parts shall be noted with identification code per table. "G" is the minimum diameter on which the sleeve will seal.





* A trademark of Tyco Corporation.

Electronics	30	0 Consti	ronics Corpo tutional Driv k, CA 94025	e	RAYC	HEM	TITLE: SOLDERSLEEVE* DEVICE WITH PRE-INSTALLED LEAD IMMERSION RESISTANT					
UNLESS OTHERWISE SPECIFIED DIMENSIONS ARE IN MILLIMETERS. INCHES DIMENSIONS ARE BETWEEN BRACKETS.							DOCUMENT NO.: SO63-A-55-GA-CL					
0.00 N/A 0.0 N/A	ANGLES: ROUGHNI MICRON		Tyco reserves the right to amend this drawing at any time. Users should evaluate the suitability of the product for their application.			DATE:	2-Dec-98	DOC ISSUE: 7				
DRAWN BY: M. FORONDA		CAGE CODE: REPLA 06090 E		CES: 9981087	DCR NUMBER: D981962		PROD. REV.: SEE TABLE	SCALE: None	SIZE:	SHEET: 1 of 1		