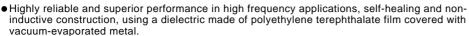
PLASTIC FILM CAPACITORS





- Large capacitance in small dimensions.
- Finished by inner dipping with liquid epoxy resin and outer coating with flame-retardant epoxy resin, those double coating provides excellent humidity resistance.
- Designed 1mm max. of epoxy on lead wire for best performance at soldering process on P.C. board assemblies.
- Compliant to the RoHS directive (2002/95/EC).

Applications

- General electronic and communications equipment. Contact us for details for use in AC circuits.
- However, do not use this product for across-the-line applications.

Specifications

opecifications							
Item	Performance Characteristics						
Category Temperature Range	-40 to +105°C (Rated temperature : 85°C)						
Rated Voltage (UR)	250, 400, 630VDC						
RatedCapacitance Range	0.01 to 10µF						
Capacitance Tolerance	±5% (J) % , ±10% (K)						
Dielectric Loss Tangent	0.8% or less (at 1kHz 20°C	;)					
Insulation Resistance	C ≤ 0.33µF : 9000 MΩ or more	C > 0.33 μ F : 3000 Ω F or more					
Withstand Voltage	Between Terminals Between Terminals and Coverage	: Rated Voltage × 175%, 1 to 5 secs. : Rated Voltage × 200%, 1 to 5 secs.					
Encapsulation	Flame retardant epoxy resin						
* Except for 250VDC 0.01 to 0.15	δμF	Category voltage = $UR \times 0.7$					

※Except for 250VDC 0.01 to 0.15μF 400VDC 0.01 to 0.033uF

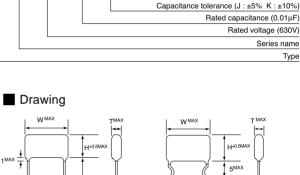
AC Voltage

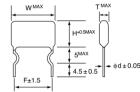
• AC Voltage (Operating at 50 / 60Hz AC circuit)

shall be as follows. However, do not use this product for across-the-line applications

DC Rated Voltage 250VDC 400VDC 630VDC 125VAC 200VAC 250VAC AC Voltage

When operating capacitors in the high frequency circuit, maximum permissible value (VAC) can be calculated from table 2, provided that the effective current (le) and the effective VA (Ve x Ve) shall not exceed the values specified in table 5.Shown in Pages 339, 342.





Straight lead type.

P±1.5

25^{MIN}

¢d ± 0.05

Cut / formed lead type.

Unit : mm

Dimensions

		V(Code)	250VDC (2E)						400VDC (2G)							630VDC (2J)						
Cap.(µF)	Cod	Size	Т	W	Н	d	Р	F	Т	W	Н	d	Р	F	Т	W	Н	d	Р	F		
	0.01	103	4.4	11.0	7.6	0.6	7.5	7.5	4.4	11.0	7.6	0.6	7.5	7.5	4.4	13.5	9.0	0.6	10.0	10.0		
	0.015	153	5.0	11.0	8.2	0.6	7.5	7.5	5.0	11.0	8.2	0.6	7.5	7.5	4.7	13.5	9.3	0.6	10.0	10.0		
	0.022	223	4.4	11.0	8.0	0.6	7.5	7.5	4.3	11.0	7.9	0.6	7.5	7.5	5.1	13.5	10.3	0.6	10.0	10.0		
	0.033	333	4.4	11.0	8.0	0.6	7.5	7.5	4.9	11.0	8.6	0.6	7.5	7.5	5.9	13.5	11.1	0.6	10.0	10.0		
	0.047	473	4.0	11.0	7.6	0.6	7.5	7.5	4.7	13.5	9.3	0.6	10.0	10.0	6.4	13.5	13.2	0.6	10.0	10.0		
	0.068	683	4.7	11.0	8.2	0.6	7.5	7.5	5.4	13.5	10.0	0.6	10.0	10.0	5.8	18.5	11.0	0.6	15.0	15.0		
	0.1	104	5.2	11.0	8.9	0.6	7.5	7.5	6.1	13.5	11.2	0.6	10.0	10.0	6.4	18.5	13.2	0.6	15.0	15.0		
	0.15	154	6.1	11.0	9.8	0.6	7.5	7.5	5.1	18.5	11.9	0.6	15.0	15.0	7.1	18.5	15.4	0.6	15.0	15.0		
	0.22	224	5.9	13.5	10.5	0.6	10.0	10.0	5.9	18.5	12.7	0.6	15.0	15.0	9.6	18.5	14.8	0.6	15.0	15.0		
	0.33	334	6.7	13.5	11.9	0.6	10.0	10.0	7.6	18.5	12.8	0.6	15.0	15.0	7.9	25.5	16.2	0.8	22.5	22.5		
	0.47	474	5.5	18.5	12.3	0.6	15.0	15.0	8.3	18.5	15.1	0.6	15.0	15.0	9.4	25.5	17.7	0.8	22.5	22.5		
	0.68	684	6.0	18.5	14.3	0.6	15.0	15.0	7.2	25.5	15.6	0.8	22.5	22.5	11.3	25.5	19.6	0.8	22.5	22.5		
	1.0	105	7.1	18.5	15.5	0.6	15.0	15.0	8.7	25.5	17.1	0.8	22.5	22.5	12.0	30.5	20.5	0.8	27.5	27.5		
	1.5	155	9.9	18.5	15.1	0.6	15.0	15.0	9.4	30.5	18.0	0.8	27.5	27.5	14.8	30.5	23.3	0.8	27.5	27.5		
	2.2	225	8.1	25.5	16.5	0.8	22.5	22.5	11.5	30.5	20.0	0.8	27.5	27.5	18.5	30.5	27.5	0.8	27.5	27.5		
	3.3	335	10.0	25.5	18.3	0.8	22.5	22.5														
	4.7	475	12.0	25.5	20.3	0.8	22.5	22.5														
	6.8	685	12.7	30.5	21.3	0.8	27.5	27.5														
	10.0	106	15.6	30.5	24.2	0.8	27.5	27.5														

F : lead pitch for cut / formed lead wires

«We can also custom-make. 250VDC (2E) to 15µF, 400VDC (2G) to 10µF, 630VDC (2J) to 3.3µF.

Please contact us and let us know the specification you need.

225 K

	AT 04007
11.	AT.81007
	11.01002

Type numbering system (Example : 630V 0.01µF)

2 3 4 5 6 7 8 9 10 11 12 13 14

QXK2J103KTP

1

nichicon

F size

75 10.0

15.0

22.5

27.5

Rated capacitance (0.01µF) Rated voltage (630V) Series name

(TP : Polyester film, Tinned CP wire)

Cut / formed lead type Configuration

Code 7EG

7FJ

7FM

7FT 7FX

Туре