Português По Русски 中文显示 日本語 Español Français Italiano Deutsch Polski English 한국어

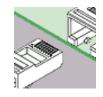
Datasheet **Modular Plugs and Jacks Overview**

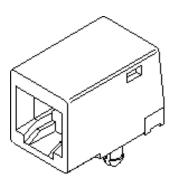
Modular Plugs and [Home > Products > Jacks > Datasheet]

15-43-8544

Modular Jack, Right Angle, 4/4





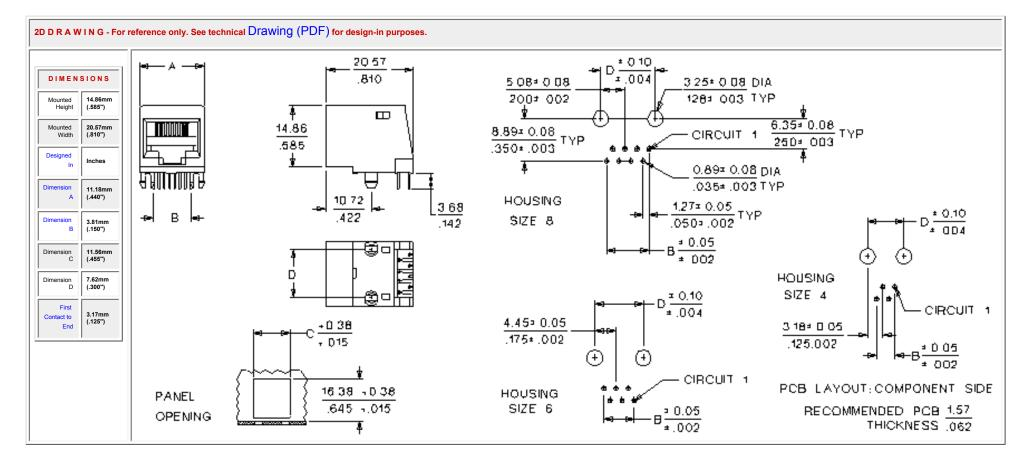




Features and Benefits

- Post plating covers bare edges and increases long-term reliability
- Keying available to ensure proper mating to designated connector
- 100% electrically tested for hi-pot and continuity
- Covered contacts meet British Telecom 4000V test
 1.27µm (50µ") Gold plating meets FCC 68 requirements

Comment	Flangeless
Durability [mating cycles] min.	500 cycles
ELECTRICAL	
Current-max [amps]	1.5A
Voltage-max [volts]	125V
Withstanding Voltage	1000V AC
Contact Resistance [ohms]	10 milliohms max.
Insulation Resistance [ohms]	500 Megohms min.
REFERENCE	
UL File Number	E107635
CSA File Number	LR19980
Mates With	FCC 68 Plugs
Temperature Range	-40°C to +80°C
MX01 Catalog Page	0.34
990 Catalog Page	0-25
Product Specification	PS-41314
Old Part Number	A-41687-44ABAA
Overview	Right Angle Modular Jacks[-8603]
Circuits / Positions	4
Loaded Contacts	4
Universal Service Order Code	RJ11C, RJ11W, RJ12, RJ14, RJ16, RJ18, RJ25, RJ48
Pitch / Center Spacing	1.27mm (.050")
Rows (No Display)	2
Molex Series	41687
Product Management	Hirsch, Marty
Lab Office	ИСР
Customer Approved	Lucent Technologies Inc, Motorola, Siemens



© Copyright 2005 Molex Incorporated