www.schurter.com/pg05

Inlet for PCB mounting, fuse 1-/2-pole, line switch 2-pole







Screw-On Version



Description

- Panel Mount:
 - Screw-on mounting on PCB from rear-side
- 3 Functions:
- Inlet Protection class I, Line switch 2-pole, Fuseholder for fuse-links 5 x 20 mm 1- or 2-pole
- PCB solder terminals
- Alternative: version with line filter DD22
- With cover on rear-side

Approvals

- VDE License Number: 40018283 - UL License Number: E93617







Characteristics

- Ultra-compact design. Ideal for low profile designs
- All single elements are already wired
- For added safety "Extra-Safe" fuse drawers are available Fuse drawer meets requirements of medical standard IEC/EN 60601-1 The fuse drawer can only be opened with the aid of a tool The fuseholder is accessible from the equipment front
- Ideal for application with high transient loads
- Qualified for use in equipment according IEC/EN 60950

Other versions on request

- Fuse drawer 1-pole, plus spare fuse case
- Fuse drawer 2-pole, with shorting bar
- Other rocker marking
- Line switch 1-pole
- Protection class II, 70°C

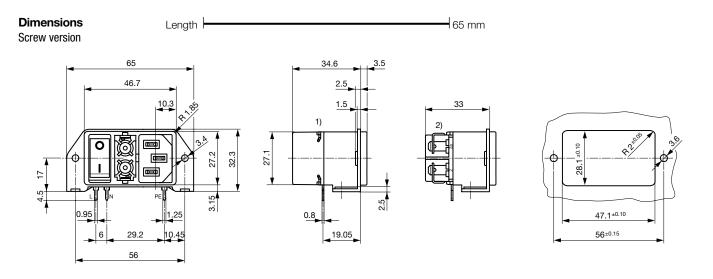
Weblinks

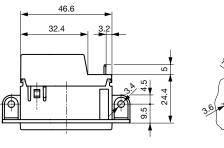
Approvals, RoHS, CHINA-RoHS, e-Store, SCHURTER-Stock-Check, Distributor-Stock-Check

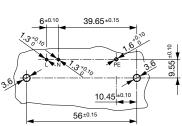
Technical Data			
Ratings IEC	10A / 250VAC; 50Hz		
Ratings UL/CSA	8 A / 125 VAC; 60 Hz		
Dielectric Strength	> 2.5 kVAC between L-N		
	> 3 kVAC between L/N-PE		
	(1 min/50 Hz)		
Allowable Operation Temp.	-25 °C to 85 °C		
Degree of Protection	from front side IP 40 acc. to IEC 60529		
Protection Class	Suitable for appliances with protection		
	class I or II acc. to IEC 61140		
Terminal	For PCB mounting 3 mm, Ground ter-		
	minal, additional quick connect 4.8 x		
	0.8 mm		
Panel Thickness s	Screw-on: max 3mm		
	Mounting screw torque max 0.5 Nm		
Material: Housing	Thermoplastic, black, UL 94V-0		

Appliance-Inlet/-Outlet	C14 acc. to IEC/EN 60320-1 UL 498, CSA C22.2 no. 42 (for cold conditions) pin-temperature 70 °C, 10 A, Protection class I
Fuseholder	1 or 2 pole, Shocksafe category PC2 acc. to IEC 60127-6, for fuse-links 5 x 20mm
Rated Power Acceptance @ Ta 23 °C	5 x 20: 2W (1 pole)/ 1.6W (2-pole) per pole
Power Acceptance @ Ta > 23°C	Admissible power acceptance at higher ambient temperature see derating curves
Line Switch	Rocker switch 2-pole, non-illuminated or illuminated, acc. to IEC 61058-1 Technical details

www.schurter.com/pg05







- 1) with cover
- 2) without cover

For grounding additional quick connect terminal 4.8 x 0.8 mm

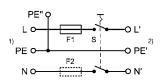
Diagrams

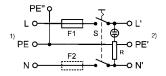
non illuminated

illuminated

1) Line

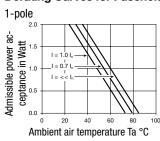
2) Load

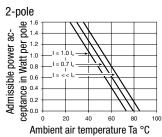




1) Line 2) Load

Derating Curves for Fuseholders





Distributor-Stock-Check | SCHURTER-Stock-Check | e-Store

www.schurter.com/pg05

Variants

Distributor-Stock-Check | SCHURTER-Stock-Check | e-Store

Fuse drawer must be ordered separately (see accessories).

Fingergrip and Extra Safe. The same drawer as used by type KEA.

Fuseholder	Line Switch	Illumination	Color	Order Number
1 pole	2-pole	non-illuminated	-	DD21.0111.1111
1 pole	2-pole	illuminated	red	DD21.0113.1111
1 pole	2-pole	illuminated	green	DD21.0114.1111
2-pole	2-pole	non-illuminated	-	DD21.0121.1111
2-pole	2-pole	illuminated	red	DD21.0123.1111
2-pole	2-pole	illuminated	green	DD21.0124.1111

Packaging unit

40 Pcs

Required Accessory

Description

Fusedrawer 2

Fusedrawer with and without voltage selector insert



4301.1401
4301.1403
4301.1405
4301.1407
