3M[™] Pin Strip Header

2 mm × 2 mm Solder Tail Straight & Right Angle, Surface Mount Straight

1512 Series



- Industry standard compatible
- High temperature dielectric
- "No lead" wave and reflow solder compatible
- Unique lengths available
- Maximizes use of PC board space
- Mates with boardmount and wiremount products
- End stackable feature
- · Side stackable feature
- Pin Strip Headers are available in tape and reel with vacuum cap for automatic placement

RoHS Compliant. See the Regulatory Information Appendix (RIA) in the "RoHS compliance" section of www.3M.com/Interconnects for compliance information (RIA E1 & C1 apply)

Date Modified: September 29, 2009

TS-0808-F Sheet 1 of 4

Physical

Insulation:

Material: High Temperature Thermoplastic (PCT or LCP)

Flammability: UL 94V-0

Color: Black

Contact:

Material: Copper Alloy

Plating:

Underplating: 100μ " [2.54μ m] Nickel Wiping Area: 30μ " [0.76μ m] Gold

Solder Tails: $300 \mu''$ [$7.6 \mu m$] Matte Tin or $200 \mu''$ Tin-Lead

Marking: None

Electrical

Current Rating: 1.5 A

Insulation Resistance: $> 1 \times 10^9 \,\Omega$ at $250 \,V_{DC}$ **Withstanding Voltage:** $500 \,V_{RMS}$ at Sea Level

Environmental

Temperature Rating: -55°C to +105°C

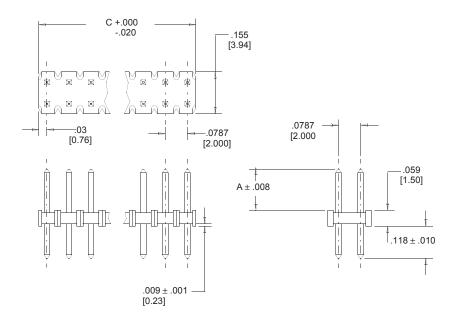
Process Rating: Maximum 260°C (per J-STD-020C)

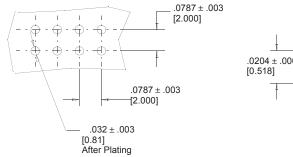
Moisture Sensitivity Level: 1 (per J-STD-020C)

UL File No.: E68080

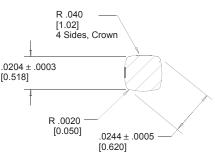
1512 Series











Pin Cross Section

04 06 08	.157	
08	0.15	
	.315	
10	.394	
12	.472	
14	.551	
16	.630	
18	.709	
20	.787	
22	.866	
24	.945	
26	1.024	
28	1.102	
30	1.181	
32	1.280	
34	1.339	
36	1.417	
38	1.496	
40	1.575	
42	1.654	
44	1.732	
46	1.811	
48	1.890	
50	1.969	
52	2.047	
54	2.126	
56	2.205	
58	2.283	
60	2.382	

mm [Inch]

Tolerance Unless Noted				
	.0	.00	.000	
mm	±.1	±.01	±.005	

^[] Dimensions for Reference Only

Ordering Information

Contact Quantity
(See Table 1)


1512XX-8X22-XX
Platin
RB =

Dim 'A' 3 = .130" 4 = .152" $RB = 30~\mu"~[.76~\mu m]~Gold~w/Matte~Tin~solder~tails~(App.~E1~\&~C1~Apply) \\ TB = 30~\mu"~[.76~\mu m]~Gold~w/Tin-lead~solder~tails~(App.~E3~\&~C2~Apply)$

TS-0808-F Sheet 2 of 4

1512 Series

Right Angle Contact **Dimension C** Quantity 04 .157 .238 06 08 .315 .394 10 12 .472 .118 ± .010 14 .551 [4.19] C +.000 16 .630 [3.99].020 0787 18 .709 [2.000] .787 20 Ø × \boxtimes 図 Ø 図 Ø \boxtimes 22 .866 24 .945 囟 墩 囟 囟 肉 囟 図 囟 囟 26 1.024 28 1.102 .047 30 1.181 [1.19] 32 1.280 0787 0787 [0.38][2.000] 34 1.339 [2.000] Standoff 36 1.417 [1.73] 38 1.496 A ± .008 40 1.575 42 1.654 44 1.732 46 1.811 R .040 .0787 ± .003 48 1.890 [1.02] 4 Sides, Crown 50 1.969 52 2.047 $.0204 \pm .0003$ [0.518] 54 2.126 56 2.205 58 2.283 [2.000] R.0020 [0.050] $.032 \pm .003$ 60 2.382 .0244 ± .0005 [0.81] After Plating [0.620] Recommended Pin Cross Section Mounting Hole Pattern mm [Inch] Tolerance Unless Noted .000 .0 .00 **IRIR** ±.005 ±.1 ±.01 [] Dimensions for Reference Only **Ordering Information** 1512XX-7X22-XX Contact Quantity RB = 30 μ " [.76 μ m] Gold w/Matte Tin solder tails (App. E1 & C1 Apply) Pin Length (See Table 1) Dim 'A' TB = 30 μ " [.76 μ m] Gold w/Tin-lead solder tails (App. E3 & C2 Apply) 3 = .130" 4 = .152" TS-0808-F Sheet 3 of 4



4 = .152

TS-0808-F Sheet 4 of 4

Important Notice All statements, technical information, and recommendations related to 3M's products are based on information believed to be reliable, but the accuracy or completeness is not guaranteed. Before using this product, you must evaluate it and determine if it is suitable for your intended application. You assume all risks and liability associated with such use. Any statements related to the product which are not contained in 3M's current publications, or any contrary statements contained on your purchase order shall have no force or effect unless expressly agreed upon, in writing, by an authorized officer of 3M. Warranty; Limited Remedy; Limited Liability. This product will be free from defects in material and manufacture for a period of one (1) year from the time of purchase. 3M MAKES NO OTHER WARRANTIES INCLUDING, BUT NOT LIMITED TO, ANY IMPLIED WARRANTY OF MERCHANTABILITY OR FITNESS FOR A PARTICULAR PURPOSE. If this product is defective within the

warranty period stated above, your exclusive remedy shall be, at 3M's option, to replace or repair the 3M product or refund the purchase price of the 3M product. Except where prohibited by law, 3M will not be liable for any indirect, special, incidental or consequential loss or damage arising from this 3M product, regardless of

the legal theory asserted.

6801 River Place Blvd. Austin, TX 78726-9000

www.3m.com/interconnects

U.S.A. 1-800-225-5373

3M Electronics Solutions Division