
#### MSTBA 2,5/ 6-G



Please note that the data given here has been taken from the online catalog. For comprehensive information and data, please refer to the user documentation at http://www.download.phoenixcontact.com. The General Terms and Conditions of Use apply to Internet downloads.

## • Extract from the online catalog



Header, nominal current: 12 A, rated voltage: 250 V, pitch: 5.0 mm, no. of positions: 6, mounting: Soldering

Order No.	1757514	
Ord designation	MSTBA 2,5/ 6-G	
EAN	4017918030049	
Pack	50 Pcs.	
Customs tariff	85369010	
Catalog page information	Page 167 (CC-2005)	

### Technical data

Dimensions / positions		
Pitch	5 mm	
Dimension a	25 mm	
Number of positions	6	
Pin dimensions	1 x 1 mm	
Hole diameter	1.4 mm	

MSTBA 2,5/ 6-G	
Technical data	
Insulating material group	Illa
Rated surge voltage (III/3)	4 kV
Rated surge voltage (III/2)	4 kV
Rated surge voltage (II/2)	4 kV
Rated voltage (III/2)	320 V
Rated voltage (II/2)	400 V
Connection in acc. with standard	EN-VDE
Nominal current I <sub>N</sub>	12 A
Nominal voltage U <sub>N</sub>	250 V
Maximum load current	12 A
Insulating material	PBT
Inflammability class acc. to UL 94	VO



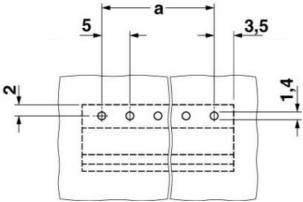
# Certificates

CUL		
Nominal voltage $U_N$	300 V	
Nominal current I <sub>N</sub>	10 A	
Nominal voltage U <sub>N</sub>	250 V	
Nominal current I <sub>N</sub>	10 A	
UL		
Nominal voltage $U_N$	300 V	
Nominal current I <sub>N</sub>	10 A	
Nominal voltage U <sub>N</sub>	250 V	
Nominal current $I_N$	10 A	

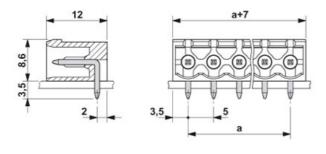


# Drawings

Drilling diagram



#### **Dimensioned drawing**



MSTBA 2,5/ 6-G



**Approval logo** 





## Accessories

Item	Designation	Description
<b>Assembly</b> 1755477	MSTB-BL	Keying cap, for forming sections, plugs onto header pin, green insulating material
Marking		
0804183	SK 5/3,8:FORTL.ZAHLEN	Marker card, printed horizontally, self-adhesive, 12 identical decades marked 1-10, 11-20 etc. up to 91-(99)100, sufficient for 120 terminal blocks
Plug/Adapte	r	
1734401	CR-MSTB	Coding element, inserted into the recess in the header or the inverted plug, red insulating material



# Additional products

Item	Designation	Description
<b>Assembly</b> 1909252	FKCT 2,5/ 6-ST	Plug component, nominal current: 12 A, rated voltage: 250 V, pitch: 5.0 mm, no. of positions: 6, type of connection: Spring-cage connection
General		
1910393	FKC 2,5/ 6-ST	Plug component, nominal current: 12 A, rated voltage: 250 V, pitch: 5.0 mm, no. of positions: 6, type of connection: Spring- cage connection
1909757	FKCVR 2,5/ 6-ST	Plug component, nominal current: 12 A, rated voltage: 250 V, pitch: 5.0 mm, no. of positions: 6, type of connection: Spring-cage connection
1910076	FKCVW 2,5/ 6-ST	Plug component, nominal current: 12 A, rated voltage: 250 V, pitch: 5.0 mm, no. of positions: 6, type of connection: Spring- cage connection
1779453	FRONT-MSTB 2,5/ 6-ST	Plug component, nominal current: 12 A, rated voltage: 320 V, pitch: 5.0 mm, no. of positions: 6, type of connection: Screw connection
1754520	MSTB 2,5/ 6-ST	Plug component, nominal current: 12 A, rated voltage: 250 V, pitch: 5.0 mm, no. of positions: 6, type of connection: Screw connection
1765810	MSTBP 2,5/ 6-ST	Plug component, nominal current: 12 A, rated voltage: 250 V, pitch: 5.0 mm, no. of positions: 6, type of connection: Screw connection
1779877	MSTBT 2,5/ 6-ST	Plug component, nominal current: 12 A, rated voltage: 250 V, pitch: 5.0 mm, no. of positions: 6, type of connection: Screw connection
1792058	MVSTBR 2,5/ 6-ST	Plug component, nominal current: 12 A, rated voltage: 250 V, pitch: 5.0 mm, no. of positions: 6, type of connection: Screw connection
1792566	MVSTBW 2,5/ 6-ST	Plug component, nominal current: 12 A, rated voltage: 250 V, pitch: 5.0 mm, no. of positions: 6, type of connection: Screw connection
1768804	SMSTB 2,5/ 6-ST	Plug component, nominal current: 12 A, rated voltage: 250 V, pitch: 5.0 mm, no. of positions: 6, type of connection: Screw connection



### Address

PHOENIX CONTACT GmbH & Co. KG Flachsmarktstr. 8 32825 Blomberg Germany Phone +49 5235 3 00 Fax +49 5235 3 41200 http://www.phoenixcontact.com Phoenix Contact Technical modifications reserved;