



Rating:

3 to 40A, 125-250VAC, 32VDC

Approvals:

UL, CUL, TUV, CE

UL1500/ISO8846 for ignition

protection/marine
Dielectric Strength:

2500 VAC/ 1 minute

Interrupting capacity: 2500 amps

Resettable overload capacity:

10x rated current

Insulation Resistance:

100M ohms

Operating Temperature:

-10°C to 60°C

Voltage drop:

< 0.25 V

Applications:

Household Appliances

Transportation

Marine

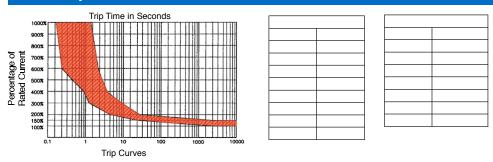
Power Strips

Medical Equipment

Audio Visual Equipment

Power Supplies

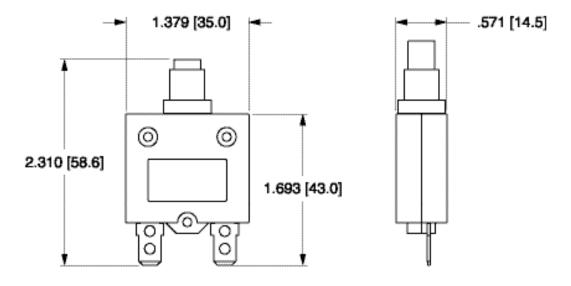
Time Delay



Breaker must hold 100% of rated current and must trip at 150% and above, within the time limits shown in curve. Trip times specified at 25° ambient with no preloading.

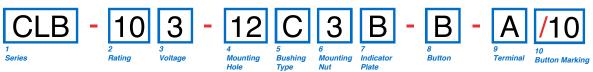
1 To adjust the breaker rating for ambient temperature multiply the breaker rating by the factor. ex.) 5 amp rating at 0°C: 5 x .67 = 3.3 amp. Select 3 amp rating.


Dimensional Specifications



NOTES: All dimensions are in. [mm]. Tolerance ±.005 [.127] unless otherwise specified.





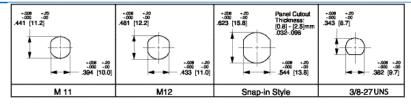


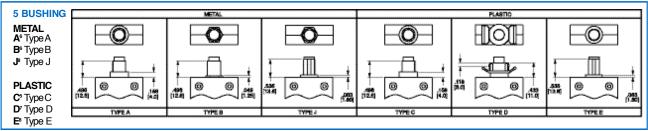
3 VOLTAGE

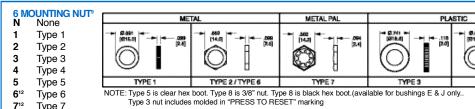
125-250VAC/ 32 VDC

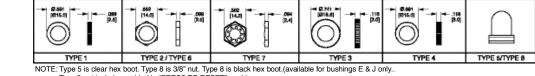
4 MOUNTING HOLE

11¹ M11 12² M12 **00**3 Snap In **27**⁴ 3/8 " 27 UNS











Type 7

Type 8

812

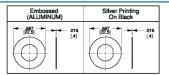
Embossed В

8 BUTTON

Black

В

Silver Printing on Black



R

Red

All indicator plates are marked "circuit breaker press to reset".

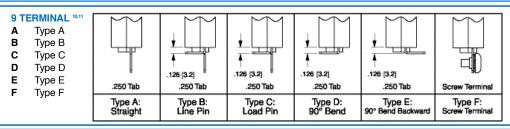
White

W

HEX BOOT

- NOTES:
 All dimensions are in. [mm].
 Tolerance ±.005 [.127] unless
 otherwise specified.
 1 Used with bushing A or B only.
 2 Used with bushing C only.
 3 Used with bushing D only.
 4 Used with bushing E & J only.
 5 Used with M12 mounting hole
- only.
 Used with M11 mounting hole 6
- only.
 7 Used with mounting hole 00
- only. 8 Used with 27 mounting hole

- 8 Úséd with 27 mounting hole only.
 9 All hardware available separately, Consult factory.
 1035 & 40 amp ratings must use solder joint to connect wire to non-screw type terminals.
 1 Terminals are .040 [1.0] thickness for rating 35 & 40, & .315 [.8] thickness is for ratings < 35 amps.
 12 Available with type E or J bushing only.



10 BUTTON MARKING (IF BLANK, NO MARKING.) **Button Marking Orientation:** (15)**07** 7 amp 03 3 amp 5 amp 10 10 amp 13 amp 18 18 amp 25 amp 35 amp 20 amp 30 amp 4 amp 6 amp 80 8 amp **12** 12 amp 15 15 amp 20 40 amp