

Micro Commercial Components 20736 Marilla Street Chatsworth CA 91311

Phone: (818) 701-4933 Fax: (818) 701-4939

# MB805 THRU MB810

### **Features**

- Mounting Hole For #6 Screw
- Any Mounting Position
- Surge Rating Of 125 Amps
- Case Material: Molded Plastic. UL Flammability Classification Rating 94V-0 and MSL Rating 1
- Lead Free Finish/RoHS Compliant (NOTE 1)("P" Suffix designates RoHS Compliant. See ordering information)

## **Maximum Ratings**

- Operating Temperature: -55°C to +125°C
- Storage Temperature: -55°C to +150°C
- UL Recognized File # E165989

Microsemi Catalog Number	Device Marking	Maximum Recurrent Peak Reverse Voltage	Maximum RMS Voltage	Maximum DC Blocking Voltage
MB805	MB805	50V	35V	50V
MB81	MB81	100V	70V	100V
MB82	MB82	200V	140V	200V
MB84	MB84	400V	280V	400V
MB86	MB86	600V	420V	600V
MB88	MB88	800V	560V	800V
MB810	MB810	1000V	700V	1000V

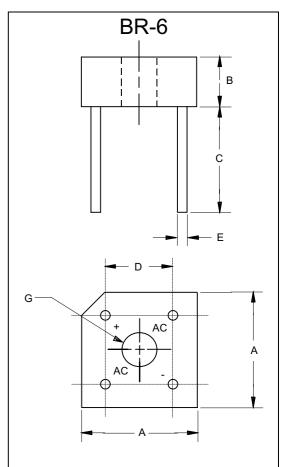
### Electrical Characteristics @ 25°C Unless Otherwise Specified

Average Forward Current	$I_{F(AV)}$	8.0A	T <sub>C</sub> = 50°C
Peak Forward Surge Current	I <sub>FSM</sub>	125A	8.3ms, half sine
Maximum Forward Voltage Drop Per Element	$V_{F}$	1.1V	I <sub>FM</sub> = 4.0A per element; T <sub>A</sub> = 25°C (Note 2)
Maximum DC Reverse Current At Rated DC Blocking Voltage	I <sub>R</sub>	10μA 1mA	T <sub>J</sub> = 25°C T <sub>J</sub> = 100°C

Notes: 1. High Temperature Solder Exemption Applied, see EU Directive Annex Notes 7

2. Pulse Test: Pulse Width 300usec, Duty Cycle 1%

## 8 Amp Single Phase Bridge Rectifier 50 to 1000 Volts

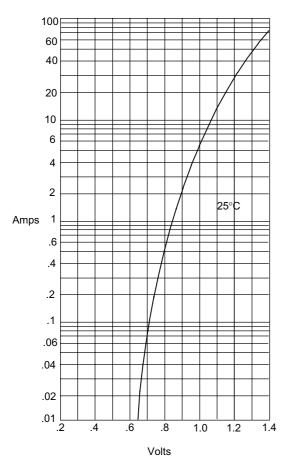


DIMENSIONS						
INCHES		MM				
MIN	MAX	MIN	MAX	NOTE		
.578	.618	14.69	15.71	2PL		
.230	.270	5.84	6.86			
.750		19.10				
.405	.444	10.30	11.30	2PL		
.038	.042	0.97	1.07	4PL/TYP		
.145		3.70		Ø		
	MIN .578 .230 .750 .405	INCHES  MIN MAX  .578 .618  .230 .270  .750  .405 .444  .038 .042	NCHES   MM   MIN   MAX   MIN   .578   .618   14.69   .230   .270   5.84   .750     19.10   .405   .444   10.30   .038   .042   0.97	NCHES		



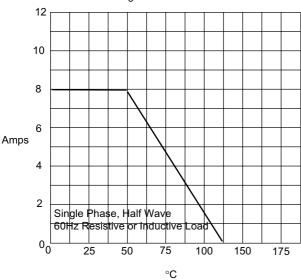
### MB805 thru MB810

Figure 1 Typical Forward Characteristics



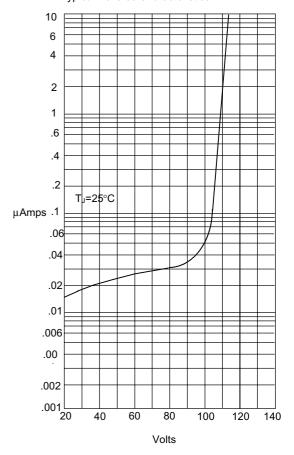
Instantaneous Forward Current - Amperesversus Instantaneous Forward Voltage - Volts





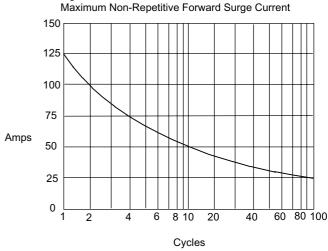
Average Forward Rectified Current - Amperes/ersus Ambient Temperature -°C

Figure 2 Micro Commercial Components
Typical Reverse Characteristics



Instantaneous Reverse Leakage Current - MicroAmperes*ersus* Percent Of Rated Peak Reverse Voltage - Volts

Figure 4



Peak Forward Surge Current - Amperesversus Number Of Cycles At 60Hz - Cycles



### **Ordering Information**

Device	Packing
(Part Number)-BP	Bulk;200pcs/Box

#### \*\*\*IMPORTANT NOTICE\*\*\*

Micro Commercial Components Corp. reserves the right to make changes without further notice to any product herein to make corrections, modifications, enhancements, improvements, or other changes.
Micro Commercial Components Corp. does not assume any liability arising out of the application or use of any product described herein; neither does it convey any license under its patent rights, nor the rights of others. The user of products in such applications shall assume all risks of such use and will agree to hold Micro Commercial Components Corp. and all the companies whose products are represented on our website, harmless against all damages.

#### \*\*\*APPLICATIONS DISCLAIMER\*\*\*

Products offer by *Micro Commercial Components Corp* . are not intended for use in Medical,

Aerospace or Military Applications.