

Gas Discharge Tubes

High Performance Beta Range

RoHS Ø Greentube[™] SL1021B Series Gas Plasma Arresters **\$**

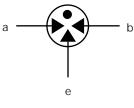
The SL1021B series offers high levels of performance on fast rising transients in the domain of $100V/\mu$ S to $1KV/\mu$ S, which are those most likely from induced Lightning disturbances. The SL1021B series also features ultra low capacitance (typically 1pF or less) and optimised internal geometry which provides low insertion loss at high frequencies, so are ideal for the protection of broadband equipment. These devices are extremely robust and are able to divert a 20,000Amp pulse without destruction.

FEATURES

- RoHS compliant except 'RS' suffix
- Low insertion loss
- Excellent response to fast rising transients.
- Ultra low capacitance.
- 10KA surge capability tested with 8/20 μS pulse as defined by IEC 6100-4-5
- 20,000 A single shot surge capability tested with 8/20 μs pulse as defined by IEC 6100-4-5
- Available with thermal failsafe option (add 'F' or 'S' suffix to part number)

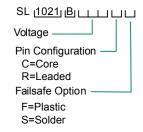
Applications:

- Broadband equipment.
- ADSL equipment.
- XDSL equipment.
- Satellite and CATV equipment.
- General telecom equipment.

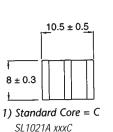


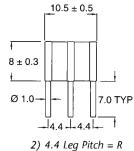
3 ELECTRODE GDT a=TIP b=RING e=GROUND (centre electrode) GRAPHICAL SYMBOL

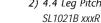
ORDERING INFORMATION



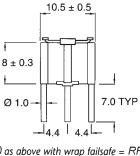


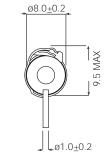






All dimensions in mm





3) as above with wrap failsafe = RF/RS SL1021B xxxRF SL1021B xxxRS

Mechanical Specifications:

Weight:	0.63g (0.022 oz.)					
Materials:	Electrode Base: Nickel Iron Alloy					
	Electrode Plating: Bright Sn					
	Body: Ceramic					
Device Marking:	Littelfuse 'LF' marking, Voltage and date					
	code. Blue.					



Gas Discharge Tubes

High Performance Beta Range

1 Greentube[™] SL1021B Series Gas Plasma Arresters RoHS R

LITTELFUSE 3 TERMINAL HEAVY DUTY ARRESTER SERIES TOTALLY NON-RADIOACTIVE, UL RECOGNIZED

Part Number	DC Voltage @ 100V/sec (V)	DC Breakover Voltage Min-Max (V)	Max Dynamic Breakover Voltage @ 100V/µs	Max Alternating Discharge Current ^{1,3,6} (A)	Max Alternating Discharge Current⁵ (A)	Max Repetitive Impulse Discharge Current (kA)	Max Impulse Discharge Current (kA)	Max Single Impulse Discharge Current 10/350µs ^{5,6} (kA)	Life Test Rating ²
SL1021B145	145	116-174	500	20	10	10	20	2.5	100 shots
SL1021B150	150	120-180	500	20	10	10	20	2.5	100 shots
SL1021B200	200	150-250	350	20	10	10	20	2.5	100 shots
SL1021B230	230	184-276	350	20	10	10	20	2.5	100 shots
SL1021B250	250	200-300	400	20	10	10	20	2.5	100 shots
SL1021B260	260	210-310	420	20	10	10	20	2.5	100 shots
SL1021B300	350	240-360	450	20	10	10	20	2.5	100 shots
SL1021B350	350	280-420	500	20	10	10	20	2.5	100 shots
SL1021B400	400	320-480	550	20	10	10	20	2.5	100 shots
SL1021B420	420	345-500	600	20	10	10	20	2.5	100 shots
SL1021B450	450	360-540	650	20	10	10	20	2.5	100 shots
SL1021B500	500	400-500	750	20	10	10	20	2.5	100 shots

(1) Total current through center (ground) electrode, both line electrodes pulsed simultaneously; half value through respective line terminal to ground.

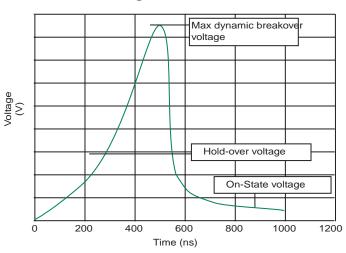
(2) 100 amps, 10/1000µS pulse

(3) 10 shots, A.C. 60 Hz, 1sec. Duration.

(4) 10 shots, 8/20µS waveform

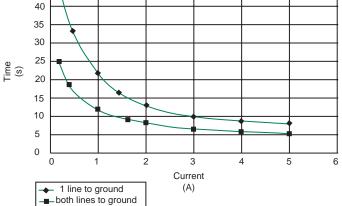
(5) either end (line) electrode to centre (ground) electrode

(6) Applies to 'C' option devices mounted in a suitable connector with high pressure contacts.



Voltage vs Time Characteristic

Time vs. Current for Failsafe



8

50

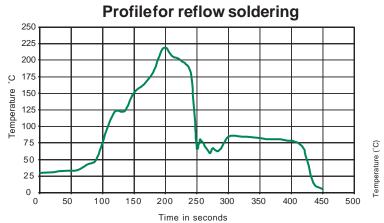
45

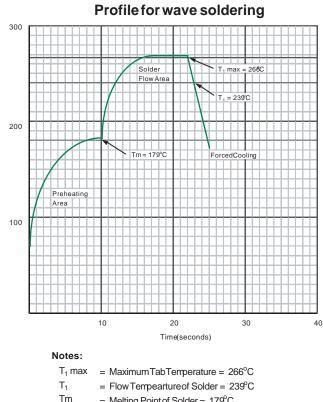


Gas Discharge Tubes

High Performance Beta Range

P Greentube[™] SL1021B Series Gas Plasma Arresters RoHS **JR**®





= Melting Point of Solder = 179°C

Tamb = 25°C

Maximum permissible rate of temperature change = °C / sec