Product description

The TS-line consists of a series of low cost thermally operated CBEs available in three frame sizes for rated currents up to 40 A.

They are intended to provide protection against sustained overloads. All CBEs of the TS-line use a thermo-bimetal to simulate the thermal behavior of the protected components, which could be conductors in wiring, motors, transformers etc.

The snap-action type of bimetal opens the contact when the temperature of the bimetal has reached a certain threshold level. The circuit will then remain open unless the reset (or ON-) button is permanently depressed. In this case the snap-action contact will momentarily reclose until the bimetal has reached its trip-temperature again and effects the automatic opening operation. This behavior is termed «cycling trip-free». The «cycling» indicates the momentary re-closings which do occur, the «trip-free» indicates that the opening operation of the contacts can not be prevented by pressing the ON or the RESET button.

Every CBE of the TS-line can well cope with overload currents up to 6 times the rated currents without any back-up assistance. If the fault current could be higher, CBEs require back-up protection. In many instances, this back-up protection is provided by the protective devices of the building installation.

The TS-Line is designed for automatic interruption and non-automatic (manual) resetting only (R-type CBEs). They utilize a reliable snapaction bimetal to achieve the automatic opening operation and quick connect terminals for easy connection.

Common features are:

- Attractive prices
- · Wide range of ratings
- Reliable design
- Approvals

The TS-701 line has a threaded neck for panel mounting. The overall dimensions are slightly bigger, but the available ratings are considerably higher (up to 40 A).

The TS-709 line is a push to reset type CBE for panel mounting (threaded neck). Its strong points are the small size and the attractive price. Rated current are from 3A to 16A.

The TS-710 line fits into the mounting cut-off of miniature fuseholders. Where the advantage of having a reusable protective device counts, this CBE has its application.



Effect of ambient temperature

The unit is calibrated for an ambient temperature of +25°C. To determine the rated current for a lower or higher ambient temperature, use a correction factor from the table below:

Ambient temperature [°C]	Correction factor Rated current 3-5 A 6-40 A		
+10	0,69	0,8	
+15	0,74	0,87	
+20	0,83	0,91	
+25	1,0	1,0	
+30	1,43	1,18	
+35	1,82	1,25	
+40	2,22	1,39	
+45		1,54	
+50		1,67	
+55		1,82	
+60		2,0	

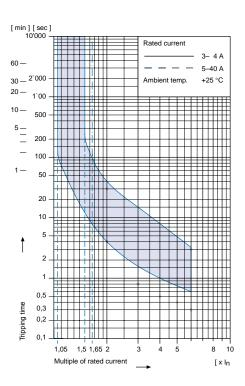
Example

Rated current at +25°C 10,0 A
Ambient temperature +40°C
Correction factor 1,39

Chosen rated current at +40°C ambient temperature

10 A x 1,39 = 14 A

Tripping characteristic



Technical data

Rated voltage Ue See approvals, page 47E AC 125; 250 V DC 50 V

Rated current I_n See approvals, page 47E 3-40 A

Conditional short circuit current I_{nc} PC1, AC 250 V 1000 A

Short circuit capacity I_{Cn} AC 240 V 200 A

Dielectric strength AC 1500 V

Endurance Number of cycles at 1,5 x I_n (AC 125 V) 500

Type of actuation • Reset type R

Type of tripping • Thermal TO


• Cycling trip-free

Weight approx. 24 g

Approvals

		Type TS-701-HT		Type TS-701-HC		
			Rated current range	Rated voltage AC	Rated current range	Rated voltage AC
<i>9</i> 1	UL	1077	3 – 30 A	250 V	3 – 30 A	250 V
(P	CSA	C 22,2	3 – 30 A	125 V	3 – 30 A	125 V

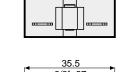
Order code

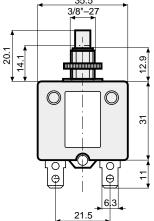


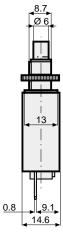
SCHURTER

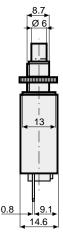
Threaded neck type

TS-701 HT



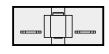


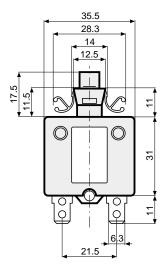


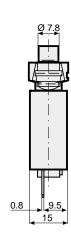


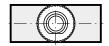
Snap-in type

TS-701 HC

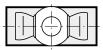




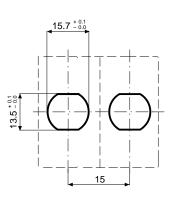




Cut-out

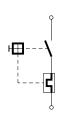






Schematic diagram – accessories

Schematic diagram



Accessories

