263 Series




#### **263 Series, PICO® II 250 Volt, Very Fast-Acting Fuse** RoHS HF









## **Agency Approvals**

Agency	Agency File Number	Ampere Range		
<b>71</b>	E10480	62mA - 5A		
PS	JET 1896-31007-1001	1A - 5A		
<b>(</b>	LR 29862	125mA - 5A		

# **Description**

The PICO® II 263 Series Fuse is a specially designed axial leaded fuse that achieves a 250V rating in a small package.

# **Features**

- 250V rating
- Very fast-acting
- Small size
- Wide range of current rating available (62mA to
- RoHS compliant & Halogen-free
- Wide operating temperature range
- Low temperature de-rating

# **Applications**

- Lighting system
- Power supply
- LCD/PDPTV
- LCD monitor
- Office automation machines
- Audio/Video system
- Medical equipment

# **Electrical Characteristics**

% of Ampere Rating	Opening Time	
100%	4 Hours, <b>Min</b> .	
200%	1 Second, <b>Max</b> .	
300%	0.1 Second, <b>Max.</b>	

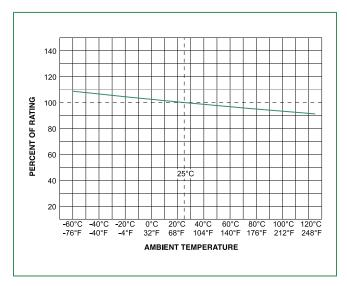
# **Electrical Characteristics**

Ampere		Max		Nominal Cold	Nominal	Nom	Ag	Agency Approvals		
Rating (A)	Amp Code	Voltage Rating (V)	I Interrunting I	Voltage Drop	<b>A</b>	PS E	<b>(</b>			
0.062	.062	250		5.50	0.000192	0.74	X			
0.125	.125	250		1.75	0.00251	0.3	X		X	
0.250	.250	250		0.715	0.0165	0.235	X		X	
0.375	.375	250		0.391	0.0444	0.195	Х		X	
0.500	.500	250		0.332	0.084	0.302	Х		×	
0.750	.750	250	50 amperes	0.150	0.0411	0.176	X		X	
1.00	001.	250	at 250 VAC	0.105	0.087	0.165	X	X	×	
1.50	01.5	250	PSE: 100	0.0635	0.398	0.148	×	×	X	
2.00	002.	250	amperes at 125 VAC.	0.0444	0.74	0.137	Х	Х	×	
2.50	02.5	250		0.0340	1.197	0.128	×	×	×	
3.00	003.	250		0.0274	1.77	0.1225	Х	Х	X	
3.50	03.5	250		0.0224	2.33	0.1175	Х	Х	Х	
4.00	004.	250		0.0193	3.08	0.1125	Х	Х	X	
5.00	005.	250		0.0145	5.55	0.1065	Х	Х	X	

# **Axial Lead & Cartridge Fuses** PICO® II > Very Fast-Acting > 263 Series



# **Temperature Rerating Curve**



#### Note:

 Derating depicted in this curve is in addition to the standard derating of 25% for continuous operation.

# **Soldering Parameters**

## **Recommended Process Parameters:**

Wave Parameter	Lead-Free Recommendation		
Preheat:			
(Depends on Flux Activation Temperature)	(Typical Industry Recommendation)		
Temperature Minimum:	100° C		
Temperature Maximum:	150° C		
Preheat Time:	60-180 seconds		
Solder Pot Temperature:	260° C Maximum		
Solder Dwell Time:	2-5 seconds		

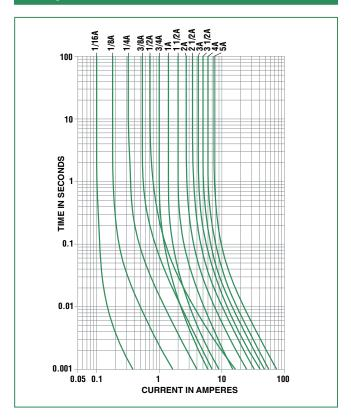
## **Recommended Hand-Solder Parameters:**

Solder Iron Temperature: 350° C +/- 5°C

Heating Time: 5 seconds max.

Note: These devices are not recommended for IR or Convection Reflow process.

# **Average Time Current Curves**



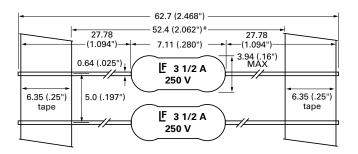


## **Product Characteristics**

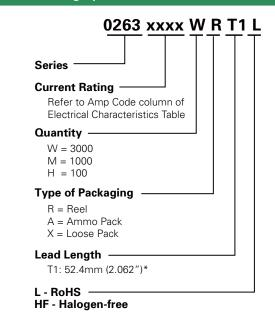
Materials	Encapsulated, Epoxy-Coated Body: Solder Coated Copper Leads. RoHS compliant Product: Pure Tin-coated Copper wire leads		
Solderability	MIL-STD-202. Method 208.		
Product Marking	Body marking, current rating and logo		
Operating Temperature	-55°C to +125°C		
Shock	MIL-STD-202, Method 213, Test Condition I (100 G's peak for 6 milliseconds)		

Vibration	MIL-STD-202, Method 201 (10–55 Hz); MIL-STD-202, Method 204, Test Condition C (55–2000 Hz at 10 G's Peak)		
Salt Spray	MIL-STD-202, Method 101, Test Condition B (48 hrs.)		
Insulation Resistance (After Opening):	MIL-STD-202, Method 302, Test Condition A (10,000 ohms minimum at 100 volts)		
Resistance to Soldering Heat	MIL-STD-202, Method 210, Test Condition C (10 sec. at 260°C)		
Thermal Shock	MIL-STD-202, Method 107, Test Condition B (–55°C to 125°C)		
Moisture Resistance	MIL-STD-202, Method 106		
Lead Pull Force	MIL-STD-202, Method 211, Test Condition A (will withstand 7 lb. axial pull test)		

# **Dimensions**



# **Part Numbering System**



# **Packaging**

Packaging Option	Packaging Specification	Quantity	Quantity & Packaging Code	
T1: 52.4mm (2.062") Tape and Reel	EIA 296	Please refer to available quantities above in "Part Numbering System"		

Notes: \* T1 dimension is defined as the length of the component between the two tapes. The full component length is 62.7mm (2.468").

