REMINDERS

Please read this before using the product.

SAFETY REMINDERS

⚠ REMINDERS

- 1. If you intend to use a product listed in this catalog for a purpose that may cause loss of life or other damage, you must contact our company's sales window.
- 2. We may modify products or discontinue production of a product listed in this catalog without prior notification.
- 3. We provide "Delivery Specification" that explain precautions for the specifications and safety of each product listed in this catalog. We strongly recommend that you exchange these delivery specifications with customers that use one of these products.
- 4. If you plan to export a product listed in this catalog, keep in mind that it may be a restricted item according to the "Foreign Exchange and Foreign Trade Control Law". In such cases, it is necessary to acquire export permission in harmony with this law.
- 5. Any reproduction or transferring of the contents of this catalog is prohibited without prior permission from our company.
- 6. We are not responsible for problems that occur related to the intellectual property rights or other rights of our company or a third party when you use a product listed in this catalog. We do not grant license of these rights.
- 7. This catalog only applies to products purchased through our company or one of our company's official agencies. This catalog does not apply to products that are purchased through other third parties.
- 8. The descriptions in this catalog apply as of April 2007.



LW Flipped Type Multilayer Ceramic Chip Capacitors Conformity to RoHS Directive C Series C0510 (EIA CC0204) Type

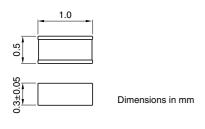
FEATURES

- Positioning the electrodes along the length of the chip device, reduces ESR and ESL components over conventional products.
- Provides high frequency noise suppression effect because the resonating frequency is high.
- Target application : IC decoupling.

APPLICATIONS

Personal computers, word processors, portable telephones, cordless telephones, camcorders, etc.

SHAPES AND DIMENSIONS





PRODUCT IDENTIFICATION

 $\frac{\text{C}}{(1)} \frac{\text{0510}}{(2)} \frac{\text{X6S}}{(3)} \frac{\text{0G}}{(4)} \frac{\text{104}}{(5)} \frac{\text{M}}{(6)} \frac{\square}{(7)}$

(1) Series name

(2) Dimensions L×W		
0510	0.5×1.0mm	

(3) Capacitance temperature characteristics

Class 2 (Temperature stable and general purpose)

Temperature characteristics	Capacitance change	Temperature range
X6S	±22%	−55 to +105°C
X5S	±22%	−55 to +85°C

(4) Rated	d voltage Edc	
0G	4V	

(5) Nominal capacitance

The capacitance is expressed in three digit codes and in units of pico farads (pF).

The first and second digits identify the first and second significant figures of the capacitance.

The third digit identifies the multiplier.

R designates a decimal point.

104	100,000pF	

(6) Capacitance tolerance

	000/	
NA	1300/	
IVI	±2U/0	

(7) Packaging style

Т	Taping (reel)	
В	Bulk	

CAPACITANCE RANGES: CLASS 2

TEMPERATURE CHARACTERISTICS: X6S(±22%), X5S(±22%)

RATED VOLTAGE Edc: 4V

Capacitance Tolerance		Thickness T	Part No.	
(pF)	Tolerance	(mm)	Temperature characteristics: X6S	Temperature characteristics: X5S
100,000	±20%	0.30±0.05	C0510X6S0G104M	C0510X5S0G104M

- For more information about the products of other capacitance or data, please contact us.
- Conformity to RoHS Directive: This means that, in conformity with EU Directive 2002/95/EC, lead, cadmium, mercury, hexavalent chromium, and specific bromine-based flame retardants, PBB and PBDE, have not been used, except for exempted applications.

&TDK

C Series C0816 (EIA CC0306) Type

Conformity to RoHS Directive

FEATURES

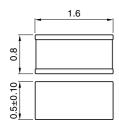
- Positioning the electrodes along the length of the chip device, reduces ESR and ESL components over conventional products.
- Provides high frequency noise suppression effect because the resonating frequency is high.
- · Target application : IC decoupling.

APPLICATIONS

Personal computers, word processors, portable telephones, cordless telephones, camcorders, etc.

Dimensions in mm

SHAPES AND DIMENSIONS





PRODUCT IDENTIFICATION

 $\frac{\text{C}}{(1)} \frac{0816}{(2)} \frac{\text{JB}}{(3)} \frac{\text{1C}}{(4)} \frac{103}{(5)} \frac{\text{K}}{(6)} \frac{\square}{(7)}$

(1) Series name

(2) Dimensions L×W 0816 0.8×1.6mm

(3) Capacitance temperature characteristics

Class 2 (Temperature stable and general purpose)

Temperature characteristics	Capacitance change	Temperature range
JB	±10%	–25 to +85°C
X7R	±15%	−55 to +125°C
X5R	±15%	−55 to +85°C
X7S	±22%	−55 to +125°C

(4) Rated voltage Edc

1C	16V	
1A	10V	
OJ	6.3V	
0G	4V	

(5) Nominal capacitance

The capacitance is expressed in three digit codes and in units of pico farads (pF).

The first and second digits identify the first and second significant figures of the capacitance.

The third digit identifies the multiplier.

R designates a decimal point.

104 100,000pF

(6) Capacitance tolerance

K	±10%	
М	±20%	

(7) Packaging style

(-)-	
T	Taping (reel)
В	Bulk

CAPACITANCE RANGES: CLASS 2

TEMPERATURE CHARACTERISTICS: JB(±10%), X5R/X7R(±15%)

RATED VOLTAGE Edc: 16V

Capacitance	Toloropoo	erance Thickness T (mm)	Part No.			
(pF)	Tolerance		Temperature characteristics: JB	Temperature characteristics: X5R	Temperature characteristics: X7R	
10.000	±10%	0.50±0.10	C0816JB1C103K	C0816X5R1C103K	C0816X7R1C103K	
10,000	±20%	0.50±0.10	C0816JB1C103M	C0816X5R1C103M	C0816X7R1C103M	
22,000	±10%	0.50±0.10	C0816JB1C223K	C0816X5R1C223K	C0816X7R1C223K	
	±20%	0.50±0.10	C0816JB1C223M	C0816X5R1C223M	C0816X7R1C223M	
47,000	±10%	0.50±0.10	C0816JB1C473K	C0816X5R1C473K	C0816X7R1C473K	
47,000	±20%	0.50±0.10	C0816JB1C473M	C0816X5R1C473M	C0816X7R1C473M	
100,000	±10%	0.50±0.10	C0816JB1C104K	C0816X5R1C104K	C0816X7R1C104K	
	±20%	0.50±0.10	C0816JB1C104M	C0816X5R1C104M	C0816X7R1C104M	

- Conformity to RoHS Directive: This means that, in conformity with EU Directive 2002/95/EC, lead, cadmium, mercury, hexavalent chromium, and specific bromine-based flame retardants, PBB and PBDE, have not been used, except for exempted applications.
- All specifications are subject to change without notice.



TEMPERATURE CHARACTERISTICS: JB(±10%), X5R(±15%)

RATED VOLTAGE Edc: 10V

Capacitance	Tolerance	Thickness T	Part No.		
(pF)	Tolerance	(mm)	Temperature characteristics: JB	Temperature characteristics: X5R	
000 000	±10%	0.50±0.10	C0816JB1A224K	C0816X5R1A224K	
220,000	±20%	0.50±0.10	C0816JB1A224M	C0816X5R1A224M	

RATED VOLTAGE Edc: 6.3V

Capacitance	Tolerance	Thickness T	Part No.		
(pF)		(mm)	Temperature characteristics: JB	Temperature characteristics: X5R	
470,000	±10%	0.50±0.10	C0816JB0J474K	C0816X5R0J474K	
	±20%	0.50±0.10	C0816JB0J474M	C0816X5R0J474M	
1,000,000	±20%	0.50±0.10	C0816JB0J105M	C0816X5R0J105M	
2,200,000	±20%	0.50±0.10	C0816JB0J225M	C0816X5R0J225M	

TEMPERATURE CHARACTERISTICS: X7S(±22%)

RATED VOLTAGE Edc: 4V

Capacitance	Tolerance	Thickness T	Part No.
(pF)	Tolerance	(mm)	Temperature characteristics: X7S
470,000	±10%	0.50±0.10	C0816X7S0G474K
	±20%	0.50±0.10	C0816X7S0G474M
1,000,000	±20%	0.50±0.10	C0816X7S0G105M
2,200,000	±20%	0.50±0.10	C0816X7S0G225M

• For more information about the products of other capacitance or data, please contact us.

公TDK

C Series C1220 (EIA CC0508) Type

Conformity to RoHS Directive

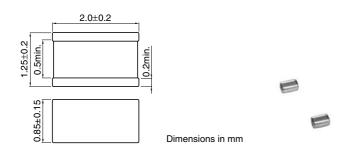
FEATURES

- Positioning the electrodes along the length of the chip device, reduces ESR and ESL components over conventional products.
- Provides high frequency noise suppression effect because the resonating frequency is high.
- · Target application : IC decoupling.

APPLICATIONS

Personal computers, word processors, portable telephones, cordless telephones, camcorders, etc.

SHAPES AND DIMENSIONS



PRODUCT IDENTIFICATION

 $\frac{\text{C}}{(1)} \frac{1220}{(2)} \frac{\text{JB}}{(3)} \frac{\text{1E}}{(4)} \frac{104}{(5)} \frac{\text{K}}{(6)} \frac{\square}{(7)}$

(1) Series name

(2) Dimensions L×W 1220 1.25×2.0mm

(3) Capacitance temperature characteristics

Class 2 (Temperature stable and general purpose)

Temperature characteristics	Capacitance change	Temperature range
JB	±10%	–25 to +85°C
X7R	±15%	–55 to +125°C
X5R	±15%	−55 to +85°C

(4) Rated voltage Edc				
1H	50V			
1E	25V			
1C	16V			
1A	10V			
OJ	6.3V			

(5) Nominal capacitance

The capacitance is expressed in three digit codes and in units of pico farads (pF).

The first and second digits identify the first and second significant figures of the capacitance.

The third digit identifies the multiplier.

R designates a decimal point.

(6) Capac	citance tolerance	
K	±10%	

±20%

100,000pF

(7) Packaging style

104

(7) I dokaging style					
T	Taping (reel)				
В	Bulk				

CAPACITANCE RANGES: CLASS 2

TEMPERATURE CHARACTERISTICS: JB(±10%), X5R/X7R(±15%)

RATED VOLTAGE Edc: 50V

Capacitance	Tolerance	Thickness T	Part No.			
(pF)	Tolerance	(mm)	Temperature characteristics: JB	Temperature characteristics: X5R	Temperature characteristics: X7R	
10.000	±10%	0.85±0.15	C1220JB1H103K	C1220X5R1H103K	C1220X7R1H103K	
10,000	±20%	0.85±0.15	C1220JB1H103M	C1220X5R1H103M	C1220X7R1H103M	
22.000	±10%	0.85±0.15	C1220JB1H223K	C1220X5R1H223K	C1220X7R1H223K	
22,000	±20%	0.85±0.15	C1220JB1H223M	C1220X5R1H223M	C1220X7R1H223M	
47,000	±10%	0.85±0.15	C1220JB1H473K	C1220X5R1H473K	C1220X7R1H473K	
	±20%	0.85±0.15	C1220JB1H473M	C1220X5R1H473M	C1220X7R1H473M	

- Conformity to RoHS Directive: This means that, in conformity with EU Directive 2002/95/EC, lead, cadmium, mercury, hexavalent chromium, and specific bromine-based flame retardants, PBB and PBDE, have not been used, except for exempted applications.
- All specifications are subject to change without notice.



RATED VOLTAGE Edc: 25V

Capacitance		Thickness T	Part No.			
(pF)	Tolerance	(mm)	Temperature characteristics: JB	Temperature characteristics: X5R	Temperature characteristics: X7R	
100.000	±10%	0.85±0.15	C1220JB1E104K	C1220X5R1E104K	C1220X7R1E104K	
100,000	±20%	0.85±0.15	C1220JB1E104M	C1220X5R1E104M	C1220X7R1E104M	

RATED VOLTAGE Edc: 16V

Capacitance	Tolerance	Thickness T	Part No.		
(pF)	Tolerance	(mm)	Temperature characteristics: JB	Temperature characteristics: X5R	Temperature characteristics: X7R
220,000	±10%	0.85±0.15	C1220JB1C224K	C1220X5R1C224K	C1220X7R1C224K
220,000	±20%	0.85±0.15	C1220JB1C224M	C1220X5R1C224M	C1220X7R1C224M

RATED VOLTAGE Edc: 6.3V

Capacitance Tolerance		Thickness T	Part No.			
(pF)	Tolerance	(mm)	Temperature characteristics: JB	Temperature characteristics: X5R	Temperature characteristics: X7R	
470.000	±10%	0.85±0.15	C1220JB0J474K	C1220X5R0J474K	C1220X7R0J474K	
470,000	±20%	0.85±0.15	C1220JB0J474M	C1220X5R0J474M	C1220X7R0J474M	
1,000,000	±20%	0.85±0.15	C1220JB0J105M	C1220X5R0J105M	C1220X7R0J105M	

TEMPERATURE CHARACTERISTICS: JB(±10%), X5R(±15%)

RATED VOLTAGE Edc: 10V

Capacitance	Tolerance	Thickness T	Part No.		
(pF)	Tolerance	(mm)	Temperature characteristics: JB	Temperature characteristics: X5R	
470,000	±10%	0.85±0.15	C1220JB1A474K	C1220X5R1A474K	
	±20%	0.85±0.15	C1220JB1A474M	C1220X5R1A474M	
1,000,000	±10%	0.85±0.15	C1220JB1A105K	C1220X5R1A105K	
	±20%	0.85±0.15	C1220JB1A105M	C1220X5R1A105M	

[•] For more information about the products of other capacitance or data, please contact us.

&TDK

C Series C1632 (EIA CC0612) Type

Conformity to RoHS Directive

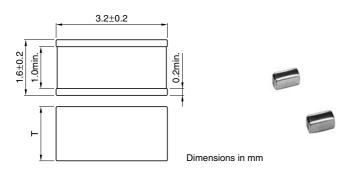
FEATURES

- Positioning the electrodes along the length of the chip device, reduces ESR and ESL components over conventional products.
- Provides high frequency noise suppression effect because the resonating frequency is high.
- Target application : IC decoupling.

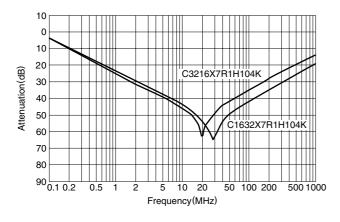
APPLICATIONS

Personal computers, word processors, portable telephones, cordless telephones, camcorders, etc.

SHAPES AND DIMENSIONS



TYPICAL ELECTRICAL CHARACTERISTICS ATTENUATION vs. FREQUENCY CHARACTERISTICS



PRODUCT IDENTIFICATION

С	1632	JB	1H	103	K	
(1)	(2)	(3)	(4)	(5)	(6)	(7)

(1) Series name

(2) Dimensions L×W				
1632	1.6×3.2mm			

(3) Capacitance temperature characteristics

Class 2 (Temperature stable and general purpose)

	•	
Temperature characteristics	Capacitance change	Temperature range
JB	±10%	−25 to +85°C
X7R	±15%	–55 to +125°C
X5R	±15%	−55 to +85°C
X7S	±22%	–55 to +125°C

(4) Rated voltage Edc

1H	50V	
1E	25V	
1C	16V	_
1A	10V	_
OJ	6.3V	_
0G	4V	

(5) Nominal capacitance

The capacitance is expressed in three digit codes and in units of pico farads (pF).

The first and second digits identify the first and second significant figures of the capacitance.

The third digit identifies the multiplier.

R designates a decimal point.

	•	•	
104		100,000pF	

(6) Capacitance tolerance

K	±10%
М	±20%

(7) Packaging style

Т	Taping (reel)
В	Bulk

• Conformity to RoHS Directive: This means that, in conformity with EU Directive 2002/95/EC, lead, cadmium, mercury, hexavalent chromium, and specific bromine-based flame retardants, PBB and PBDE, have not been used, except for exempted applications.



CAPACITANCE RANGES: CLASS 2

TEMPERATURE CHARACTERISTICS: JB(±10%), X5R/X7R(±15%)

RATED VOLTAGE Edc: 50V

Capacitance	Talamanaa	Thickness T	Part No.		
(pF)	Tolerance	(mm)	Temperature characteristics: JB	Temperature characteristics: X5R	Temperature characteristics: X7R
10,000 ±1	±10%	0.7±0.10	C1632JB1H103K	C1632X5R1H103K	C1632X7R1H103K
10,000	±20%	0.7±0.10	C1632JB1H103M	C1632X5R1H103M	C1632X7R1H103M
22.000	±10%	0.7±0.10	C1632JB1H223K	C1632X5R1H223K	C1632X7R1H223K
22,000	±20%	0.7±0.10	C1632JB1H223M	C1632X5R1H223M	C1632X7R1H223M
47,000	±10%	0.7±0.10	C1632JB1H473K	C1632X5R1H473K	C1632X7R1H473K
47,000	±20%	0.7±0.10	C1632JB1H473M	C1632X5R1H473M	C1632X7R1H473M
100,000	±10%	0.7±0.10	C1632JB1H104K	C1632X5R1H104K	C1632X7R1H104K
100,000	±20%	0.7±0.10	C1632JB1H104M	C1632X5R1H104M	C1632X7R1H104M
000 000	±10%	1.15±0.15	C1632JB1H224K	C1632X5R1H224K	C1632X7R1H224K
220,000	±20%	1.15±0.15	C1632JB1H224M	C1632X5R1H224M	C1632X7R1H224M

RATED VOLTAGE Edc: 25V

Capacitance	Tolerance	Taloranaa Thickness T	Part No.		
(pF)	Tolerance	(mm)	Temperature characteristics: JB	Temperature characteristics: X5R	Temperature characteristics: X7R
000 000	±10%	0.7±0.10	C1632JB1E224K	C1632X5R1E224K	C1632X7R1E224K
220,000	±20%	0.7±0.10	C1632JB1E224M	C1632X5R1E224M	C1632X7R1E224M
470.000	±10%	1.15±0.15	C1632JB1E474K	C1632X5R1E474K	C1632X7R1E474K
470,000	±20%	1.15±0.15	C1632JB1E474M	C1632X5R1E474M	C1632X7R1E474M

RATED VOLTAGE Edc: 16V

Capacitance	Tolerance	Thickness T	Part No.		
(pF)	Tolerance	(mm)	Temperature characteristics: JB	Temperature characteristics: X5R	Temperature characteristics: X7R
470.000	±10%	0.7±0.10	C1632JB1C474K	C1632X5R1C474K	C1632X7R1C474K
470,000	±20%	0.7±0.10	C1632JB1C474M	C1632X5R1C474M	C1632X7R1C474M
1,000,000	±10%	1.15±0.15	C1632JB1C105K	C1632X5R1C105K	C1632X7R1C105K
1,000,000	±20%	1.15±0.15	C1632JB1C105M	C1632X5R1C105M	C1632X7R1C105M

RATED VOLTAGE Edc: 6.3V

Capacitance Tolerance		Thickness T	Part No.		
(pF)	Tolerance	(mm)	Temperature characteristics: JB	Temperature characteristics: X5R	Temperature characteristics: X7R
1,000,000	±20%	0.70±0.10	C1632JB0J105M	C1632X5R0J105M	C1632X7R0J105M
2,200,000	±20%	1.15±0.15	C1632JB0J225M	C1632X5R0J225M	C1632X7R0J225M

TEMPERATURE CHARACTERISTICS: JB(±10%), X5R(±15%)

RATED VOLTAGE Edc: 10V

Capacitance	Tolerance	Thickness T	Part No.	
(pF)	Tolerance	(mm)	Temperature characteristics: JB	Temperature characteristics: X5R
1,000,000	±20%	0.7±0.10	C1632JB1A105M	C1632X5R1A105M
2,200,000	±20%	1.15±0.15	C1632JB1A225M	C1632X5R1A225M

RATED VOLTAGE Edc: 6.3V

Capacitance	Tolerance	Thickness T (mm)	Part No.		
(pF)			Temperature characteristics: JB	Temperature characteristics: X5R	
4,700,000	±20%	1.30±0.15	C1632JB0J475M	C1632X5R0J475M	
10,000,000	±20%	1.30±0.15	C1632JB0J106M	C1632X5R0J106M	

TEMPERATURE CHARACTERISTICS: X7S(±22%)

RATED VOLTAGE Edc: 4V

Capacitance	Tolerance	Thickness T	Part No.
(pF)	Tolerance	(mm)	Temperature characteristics: X7S
4,700,000	±20%	1.30±0.15	C1632X7S0G475M
10,000,000	±20%	1.30±0.15	C1632X7S0G106M

- For more information about the products of other capacitance or data, please contact us.
- All specifications are subject to change without notice.