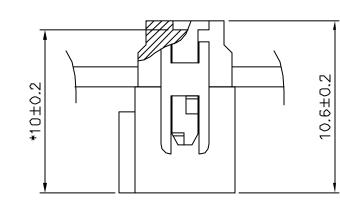


Ρ	D

	77336-7YYLF		Ø				0	724
_	77336-6YYLF	0					0	624
	77336-5YYLF		0			0		504 524 530
<u>E</u>	77336-4YYLF		0		0			
	77336-3YYLF		Ø	۵				304
	77336-2YYLF	Ø				0		204 224 230
	77336-1YYLF	0			0			
	77336-0YYLF	Ø		0				004
		WITH	WITHOUT	STANDARD	WITHOUT	LOW PROFILE	LATCHING	DASHES NOT
	PRODUCT NUMBER	CENTRAL KEY	CENTRAL KEY	STRAIN RELIEF				AVAILABLE
F								
for	T: A2	1	2		3		4	

mat'L code						surface		
						ISO 1302		
Ltr	èсп	٦	dr	dat	e	tolerances		
Ρ	F50	1D0	PNZ	95.0	2.07			
R F10		566	DLE	01.1	0.24	angle		₿ Li
5	F2D194		DLE	02.04.10				
Т	F03019		DLE	03.0	1.23	dr		F
þ	F06-0270		LMV	1.30	9.12	engr	5	v
٧	-06-	0274	LMU	06.C	9.25	chr	0	N
						appo		
she	et revi		sion					
inde	x	she	et					
	б							

WITHOUT STRAIN RELIEF



2x 32

85.74

A

B

Ε

ຍີ

 \bigcirc

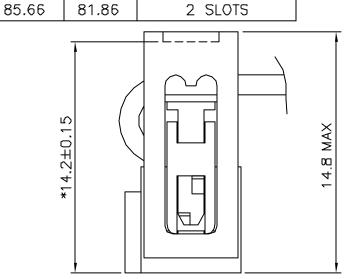
Capyright FCI

 \bigcirc

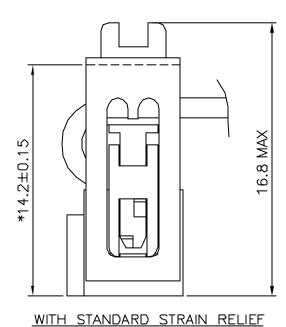
 \bigcirc

77336-X64LF

 \bigcirc



WITH LOW PROFILE STRAIN RELIEF



AFTER TERMINATION SIDE VIEW OF ASSEMBLY (* LATCHING DIM ON HEADER)

51

	1		2			3 4
PRODUCT NUMBER	SIZE	DIM "A"	DIM "B"	DIM "C"	DIM "S"	SLOT STYLE
77336-X04LF	2× 2	9.54	2.54	9.46	5.66	ND SLOT
77336-X06LF	2× 3	12.08	5.08	12.00	8.20	RIGHT IF NO KEY
77336-X08LF	2x 4	14.62	7.62	14.54	10.74	RIGHT IF NO KEY
77336-X10LF	2x 5	17.16	10.16	17.08	13.28	RIGHT SLOT
77336-X14LF	2x 7	22.24	15.24	22.16	18.36	RIGHT SLOT
77336-X16LF	2× 8	24.78	17.78	24.70	20.90	2 SLOTS
77336-X18LF	2x 9	27.32	20.32	27.24	23.44	2 SLOTS
77336-X20LF	2x 10	29.86	22.86	29.78	25.98	2 SLOTS
77336-X24LF	2x 12	34.94	27.94	34.85	31.06	2 SLOTS
77336-X26LF	2×13	37.48	30.48	37.40	33.60	2 SLOTS
77336-X30LF	2x 15	42.56	35.56	42.48	38.68	2 SLOTS
77336-X34LF	2x 17	47.64	40.64	47.56	43.76	2 SLOTS
77336-X40LF	2x 20	55.26	48.26	55.18	51.38	2 SLOTS
77336-X44LF	2x 22	60.34	53.34	60.26	56.46	2 SLOTS
77336-X50LF	2×25	67.96	60.96	67.88	64.08	2 SLOTS
77336-X60LF	2x 30	80.66	73.66	80.58	76.78	2 SLOTS

78.74

